

30A 100V Schottky Barrier Diode

1 Description

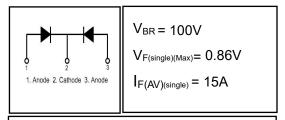
This center tap Schottky rectifier has been optimized for low reverse leakage at high temperature. The proprietary barrier technology allows for reliable operation up to 150° C junction temperature.


2 Features

- High junction temperature capabiliy
- Low leakage current
- Low thermal resistance
- High frequency operation
- Avalanche specification

3 Applications

- Switching Power Supply
- Power Switching Circuits
- General Purpose





4 Electrical Characteristics

4.1 Absolute Maximum Ratings (Tc=25°C,unless otherwise noted)

PARAMETER		SYMBOL	VALUE	UNIT
Peak Repetitive Reverse Voltage		V_{RRM}	100	V
RMS Reverse Voltage		V _{R(RMS)}	80	V
DC Blocking Voltage		V _R	100	V
Average Rectified Forward Current(single)	verage Rectified Forward Current(single)		15	Α
Average Rectified Forward Current(double)	T _C =120℃	I _{F(AV)}	30	Α
Repetitive Peak Surge Current(single)	I _{FRM}	20	Α	
Nonrepetitive Peak Surge Current(single)	tp=8.3ms	I _{FSM}	200	Α
Avalanche Energy(single)	L=1mH	Eas	32	mJ
Operating Junction Temperature Range		Tj	- 55∼150	$^{\circ}$ C
Storage Temperature Range		T _{stg}	- 55∼150	$^{\circ}$ C
ESD (Machine Model=C)			>400	V
ESD (Human Body Model=3B)		>8000	V	
ESD(Noncontact)		>15000	V	

4.2 Thermal Characteristics

PARAMETER	SYMBOL	VALUE	UNIT
Thermal Resistance, Junction to Case-sink	R _{thJC}	1.5	°C/W



4.3 Electrical Characteristics

(Tc=25[°]C,unless otherwise noted)

PARAMETER	SYMBOL	TEST CONDITION	MIN	TYP	MAX	UNIT
Maximum Instantaneous	V _F	I _F = 10A	-	0.79	-	V
Forward Voltage		I _F = 15A	-	0.83	0.86	V
		I _F = 15A, T _a = 125℃	-	0.75	-	V
		I _F = 30A	-	0.91	1.1	V
Maximum Instantaneous	I _R	V _R = 100V	-	2.6	20	uA
Reverse		V _R = 100V, T _a = 125°C	-	-	20	mA
Total capacitance	Ctot	V _R =4V f=1MHz	-	209	-	pF
DC Blocking Voltage	V_{BR}	I _R =100uA	100	120	-	V

DEFINITIONS

VF = Instantaneous forward voltage (pw = $300\mu s$, D = 2%).

IR = Instantaneous reverse current.

 $R\theta JC$ = Thermal resistance junction to case.

pw = pulse width.

D = duty cycle.

5 Typical characteristics diagrams

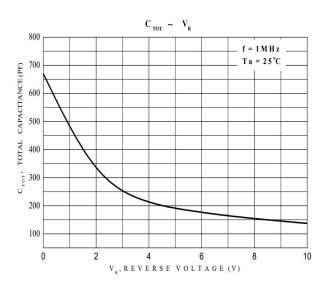


FIGURE 1. Total capacitance vs Voltage

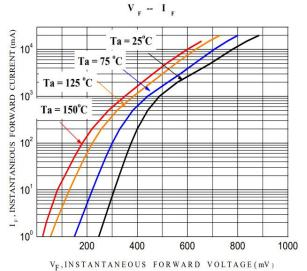


FIGURE 3. FORWARD CURRENT vs FORWARD VOLTAGE

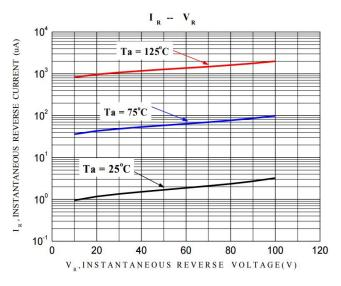


FIGURE 2. REVERSE CURRENT vs REVERSE VOLTAGE

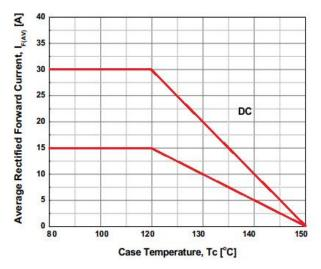


FIGURE 4. CURRENT DERATING CURVE



6 Typical Test Circuit and Waveform

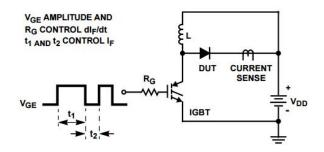


FIGURE 5. trr TEST CIRCUIT

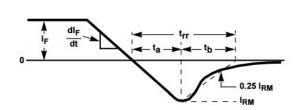


FIGURE 6. trr WAVEFORMS AND DEFINITIONS

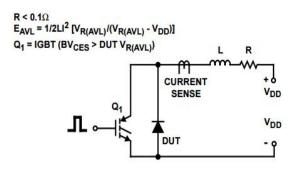


FIGURE 7. AVALANCHE ENERGY TEST CIRCUIT FIGURE

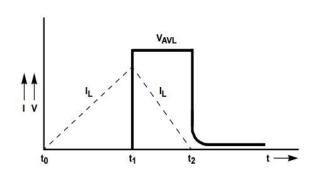


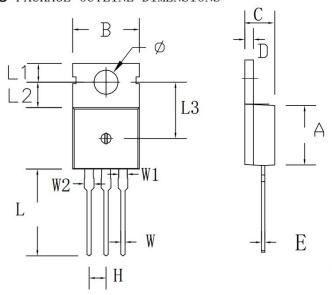
FIGURE8. AVALANCHE CURRENT AND VOLTAGE WAVEFORMS

7 Product Specifications and Packaging Models

Product Model	Package Type	Mark Name	RoHS	Package	Quantity
MBR30100CT	TO-220C	MBR30100CT	Pb-free	Tube	1000/box

8 Dimensions

TO-220C PACKAGE OUTLINE DIMENSIONS



Crowle a 1	Dimensions In	Millimeters	Dimensions	In Inches
Symbol	min.	max.	min.	max.
A	8. 80	9. 30	0. 346	0.366
В	9. 70	10.30	0. 382	0. 406
C	4. 25	4.75	0. 167	0. 187
D	1. 20	1.45	0.047	0.057
Е	0. 40	0.60	0.016	0.024
Н	2. 54 TYP		0. 100 TYP	
W	0.60	0.95	0.024	0.037
W1	1. 05	1.45	0.041	0. 057
W2	1.20	1.60	0.047	0.063
L	12.60	13. 40	0. 496	0. 528
L1	2. 45	2.95	0.096	0. 116
L2	3. 45	3.95	0. 136	0. 156
L3	8. 15	8.65	0. 321	0. 341
Φ	3. 50	3. 90	0. 138	0. 154



9 Attentions

- Jiangsu Donghai Semiconductor Co.,Ltd. reserves the right to change the specification without prior notice! The customer should obtain the latest version of the information before making the order and verify that the information is complete and up to date.
- It is the responsibility of the purchaser for any failure or failure of any semiconductor product under certain conditions. It is the responsibility of the purchaser to comply with safety standards and to take safety measures in the system design and machine manufacturing of Jiangsu Donghai Semiconductor Co.,Ltd. products in order to avoid potential risk of failure. Injury or property damage.
- Product promotion is endless, our company will be dedicated to provide customers with better products.

10 Appendix

Revision history:

Date	REV.	Description	Page
2023.6.20	1.0	Original	